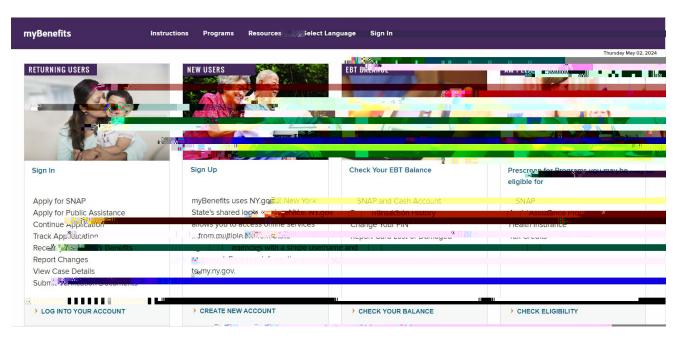
How to obtain proof of receipt of

Accessing documents through myBenefits

myBenefits can be accessed by visiting: https://mybenefits.ny.gov. If you do not already have an account, you may create one.

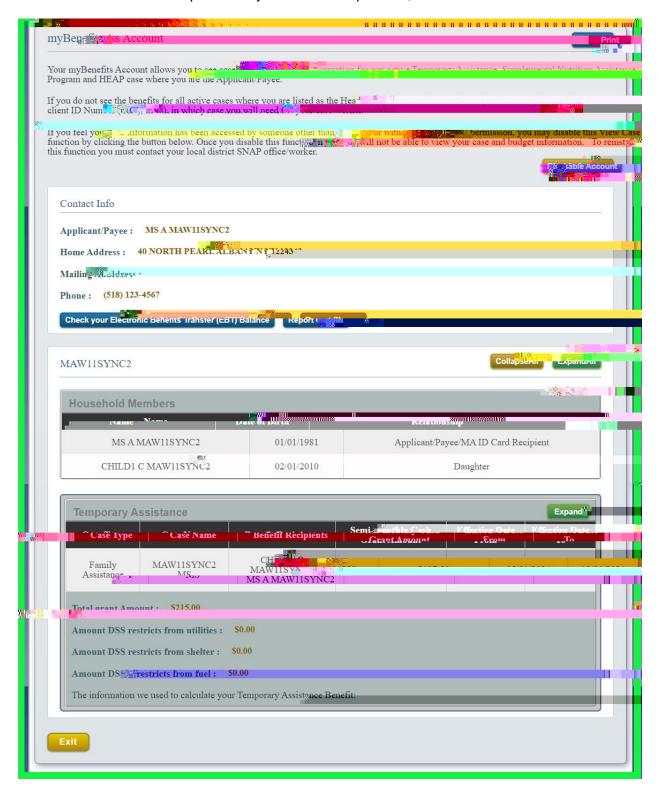


After creating or logging into your account, the myBenefits dashboard will be accessible and you will be able to view your case details, as shown below.



To view your case details or to report a change you must enter your client identification number (CIN).

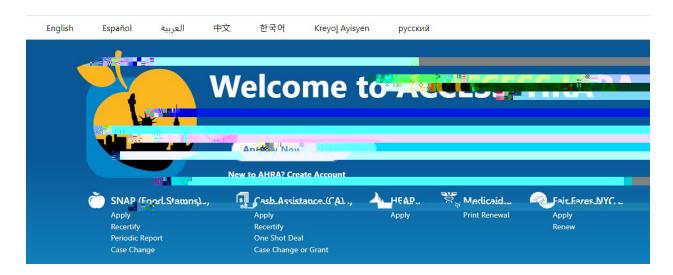
Once you have entered your CIN, you will be able to view details about your case, including information that serves as proof that you are in receipt of PA, also known as TA or CA benefits.




Accessing documents through ACCESS HRA

ACCESS HRA can be accessed by visiting: www.nyc.gov/accesshra. If you do not already have an account, you may create one.

Click Apply Now/Log In to get started



Log In screen



When creating an ACCESS HRA account, enter your date of birth **and** social security number or client identification number (CIN) to find your case. Your CIN is an 8-character code which is a

After logging into your ACCESS HRA account, you can do the following on the website and the App:

• View their case status and/of()]TJ2.65ell

You can find documents supporting that you are in receipt of PA, also known as TA or CA

Accessing documents through

Similar to the website, you can find documentation supporting that you are in receipt of PA, also known as TA or CA, benefits in your "Documents" or "E-Notices".

